

Madras School of Social Work

32, Casa Major Road, Egmore, Chennai - 600 008

Technical Guidelines to the candidates appearing for Online Entrance Test

Browser Settings

- Use proper internet connectivity Recommended 4G Internet connection, BroadBand Connection and Internet Dongle
- Use chrome, firefox, Mozilla browser latest versions
- Close all other applications, browsers and browser tabs before starting the exam
- Have a good light source to have a clear video recordings
- Ad blocker should be switched off and auto password save has to be disabled
- Enable cookies settings in browser
- Popup blocker should be turned off
- Clear the browser cache before starting the exam

Hardware Specifications

- Web Browser: Latest version of Chrome, Firefox & Microsoft edge
- Operating system: Windows 7 & Above
- Processor Min 2 cores
- RAM: 2-4 GB
- Web Camera— 640*480 Pixels, 15 fps
- Microphone
- Screen resolution 1024 * 768 and Above
- Network Bandwidth Min 256 Kbit/s, Preferred 512 Kbit/s

Violation & Recording Policies

This Artificial Intelligence (AI) based system will check your

- Lip movement
- Eye tracking
- Face tracking

The following activities are not permitted and If found involved, it will result in rejection of your application:

- Taking your mobile phone
- Presence or movement of any other person in the room
- Movement of the candidate from one place to another
- Referring any textbooks or any other material
- Network Bandwidth Min 256 Kbit/s, Preferred 512 Kbit/s

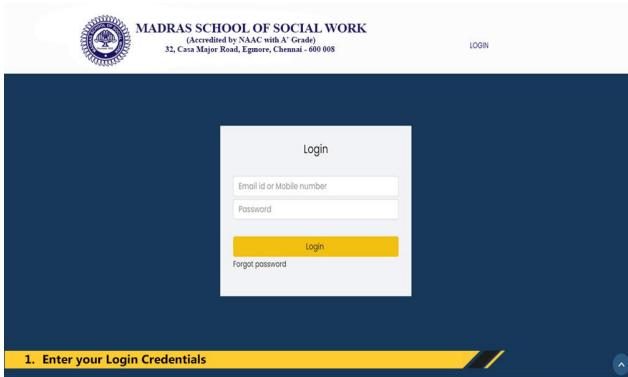
You will get 4 chances for any unexpected mistakes. If you exhaust it and continue to violate more than 4 times, then your exam session will log out automatically. This exam will be proctored using AI (Artificial Intelligence). The session will be completely recorded for further review and analysis.

Other Instructions

- You can take the exam only using a Laptop or Desktop Computer with Camera and Microphone.
- You cannot Take the exam between 10pm and 12am as the server will be under maintenance.
- Your Machine time and Server time must match. So, set your machine time as "Automatic".
- If the exam closes unexpectedly, you can start it again
- Charge the laptop/tablet with a battery backup of at least 2 hours
- The system must have continuous internet connectivity, don't use phone hotspot or share your hotspot with any others
- Sit in a closed room with proper light
- There should be no background noise
- Allow webcam & microphone access in browser notification

Entrance Exam - Online Process











Technical Guidelines to the candidates appearing for Online Entrance Test

Browser Settings

- Use proper internet connectivity Recommended 4G Internet connection, BroadBand Connection and Internet Dongle
- 2. Use chrome, firefox, Mozilla browser latest versions
- 3. Close all other applications, browsers and browser tabs before starting the exam
- 4. Have a good light source to have a clear video recordings
- 5. Ad blocker should be switched off and auto password save has to be disabled
- 6. Enable cookies settings in browser
- 7. Popup blocker should be turned off
- 8. Clear the browser cache before starting the exam



Technical Guidelines to the candidates appearing for Online Entrance Test

Hardware Specifications

- 1. Web Browser: Latest version of Chrome, Firefox & Microsoft edge
- 2. Operating system: Windows 7 & Above
- 3. Processor Min 2 cores
- 4. RAM: 2-4 GB
- 5. Web Camera 640*480 Pixels, 15 fps
- 6. Microphone
- 7. Screen resolution 1024 * 768 and Above
- 8. Network Bandwidth Min 256 Kbit/s, Preferred 512 Kbit/s



Technical Guidelines to the candidates appearing for Online Entrance Test Violation & Recording Policies

This Artificial Intelligence (AI) based system will check your

- 1. Lip movement
- 2. Eye tracking
- 3. Face tracking

The following activities are not permitted and If found involved, it will result in rejection of your application:

- 1. Taking your mobile phone
- 2. Presence or movement of any other person in the room
- 3. Movement of the candidate from one place to another
- 4. Referring any textbooks or any other material

Network Bandwidth Min 256 Kbit/s, Preferred 512 Kbit/s

You will get 4 chances for any unexpected mistakes. If you exhaust it and continue to violate more than 4 times, then your exam session will log out automatically. This exam will be proctored using AI (Artificial Intelligence). The session will be completely recorded for further review and analysis.

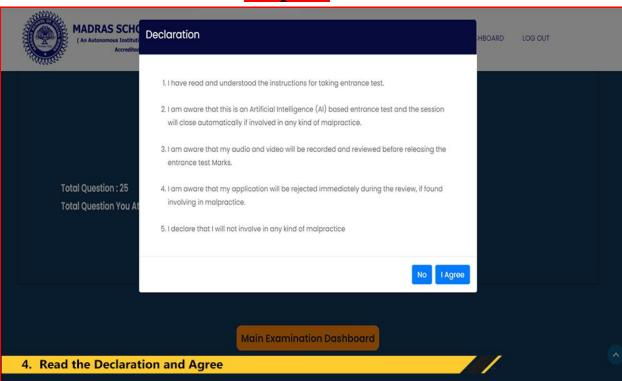


Technical Guidelines to the candidates appearing for Online Entrance Test

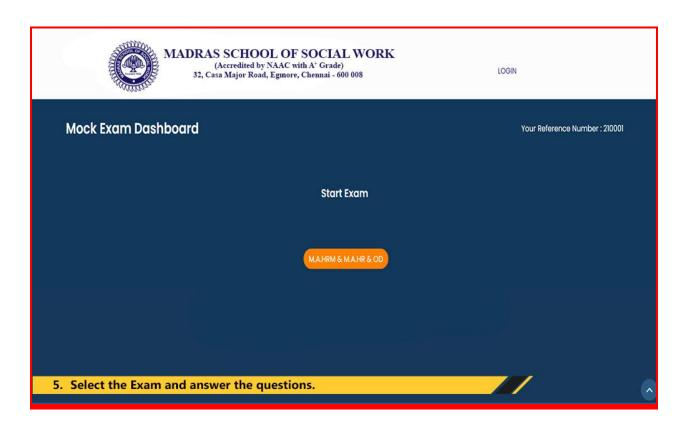
Other Instructions

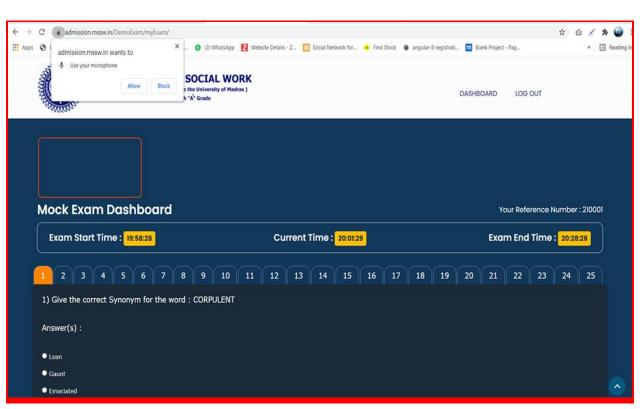
- 1. You can take the exam only using a Laptop or Desktop Computer with Camera and Microphone.
- 2. You cannot Take the exam between 10pm and 12am as the server will be under maintenance.
- 3. Your Machine time and Server time must match. So, set your machine time as "Automatic"
- 4. If the exam closes unexpectedly, you can start it again
- 5. Charge the laptop/tablet with a battery backup of at least 2 hours
- 6. The system must have continuous internet connectivity, don't use phone hotspot or share your hotspot with any others
- 7. Sit in a closed room with proper light
- 8. There should be no background noise
- 9. Allow webcam & microphone access in browser notification

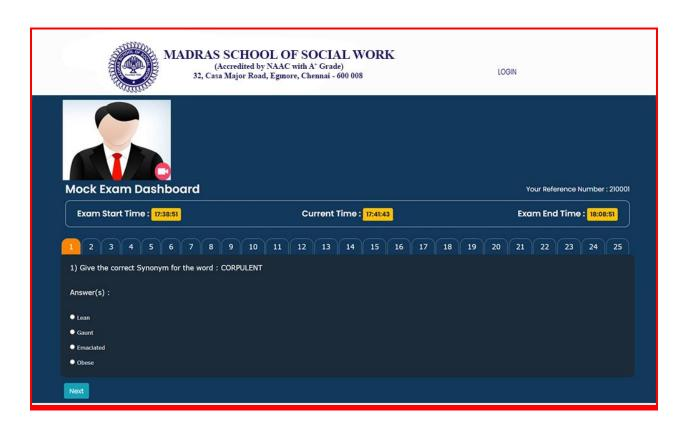
Step - 4

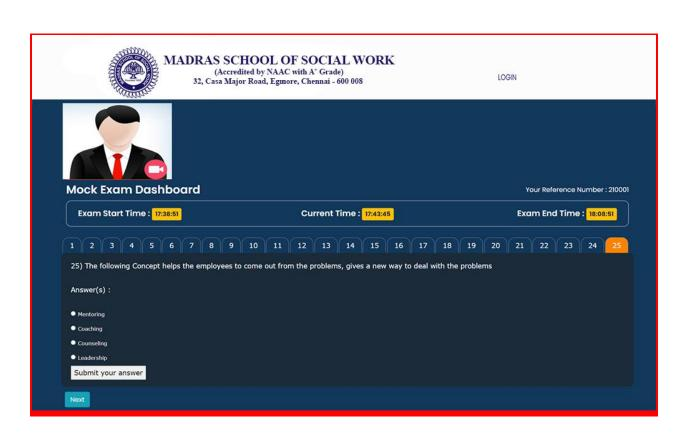


Step - 5











LOGIN

Exam Details

Your Reference Number : 210001

1794)

Thank you

Total Question: 25

Total Question You Attended: 0